



NAVSARI AGRICULTURAL UNIVERSITY					SUB INDICATOR LEVEL		INDICATOR LEVEL		PARAMETER LEVEL			OVERALL STARS
PARAMETER WEIGHTAGE	PARAMETER	INDICATOR	SUB-INDICATOR	POINTS AVAILABLE	POINTS SCORED	POINTS AVAILABLE	POINTS SCORED	POINTS AVAILABLE	POINTS SCORED	STAR RATING	COLI	517 1 13
30%	TEACHING, LEARNING & RESOURCES (TLR)	STUDENT STRENGTH (SS)	STUDENT STRENGTH (UG & PG) STUDENT STRENGTH (PHD)	15 5	10.95 3.33	20	14.28	100 82.07		5		
		FACULTY-STUDENT RATIO (FSR)	FACULTY-STUDENT RATIO (FSR)	30	30	30	30					
		FACULTY WITH PHD AND EXPERIENCE (FQE)	FACULTY WITH PHD (FQ) FACULTY EXPERIENCE (FE)	10 10	7.34 7.65	20	14.99		82.07			
		FINANCIAL RESOURCES AND THEIR UTILISATION (FRU)	CAPITAL EXPENDITURE (BC)	7.5	1.56							
			OPERATIONAL EXPENDITURE (BO)	22.5	21.24	30	30 22.80					
30%	DECEADOU AND	PUBLICATIONS (PU)	PUBLICATIONS (PU)	35	15.54	35	15.54					
		QUALITY OF PUBLICATIONS (QP)	CITATIONS	20	7.76	20	7.76					
			TOP 25 PERCENTILE HIGHLY CITED PAPERS	15	NA	15 0						
		IPR AND PATENTS (IPR)	PATENTS GRANTED (PG)	10	O		O	85	30.66	2	3.6	4
			PATENTS PUBLISHED (PP) FUNDING FROM RESEARCH PROJECT	5	0							
		FOOTPRINT OF PROJECTS AND PROFESSIONAL PRACTICE (FPPP)	(FPR)	5	3.61	15 7.36						
			FUNDING FROM CONSULTANCY (FPC)	5	3.75		7.36					
			FUNDING FROM EXECUTIVE DEVELOPMENT PROGRAMS (EDP)	5	o							
20%	GRADUATION OUTCOMES (GO)	UNIVERSITY EXAMINATIONS(GUE)	UNIVERSITY EXAMINATIONS(GUE)	60	56.12	60	60 87.2 40	100	87.2	5		
		NUMBER OF PH.D. STUDENTS GRADUATED (GPHD)	NUMBER OF PH.D. STUDENTS GRADUATED (GPHD)	40	31.08	40						
10%		REGION DIVERSITY (RD)	STUDENTS FROM OTHER STATES	25	15.28	30	18.2	100	72. 74	4		
			STUDENTS FROM OTHER COUNTRIES	5	2.92							
		WOMEN DIVERSITY (WD)	WOMEN STUDENTS (WS)	15	10.14	30	20.66					
			WOMEN FACULTY (WF)	15	10.52							
		ECONOMICALLY AND SOCIALLY CHALLENGED STUDENTS (ESCS)	ECONOMICALLY AND SOCIALLY CHALLENGED STUDENTS (ESCS)	20	13.88	20	13.88					
		FACILITIES FOR PHYSICALLY CHALLENGED STUDENTS (PCS)	FACILITIES FOR PHYSICALLY CHALLENGED STUDENTS (PCS)	20	20	20	20					
10%	10% PERCEPTION (PR) ACADEMIC PEERS AND EMPLOYERS (PR)							100				
TOTAL SCORE							85.5		58.53			

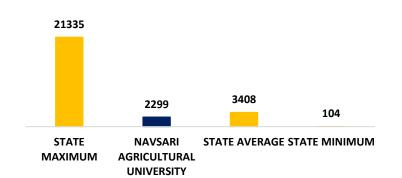


<u>Institutional Insights</u>

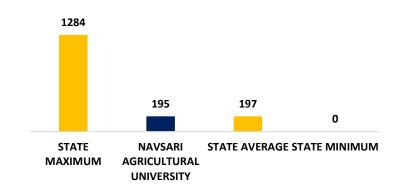
NAVSARI AGRICULTURAL UNIVERSITY

Teaching, Learning & Resources

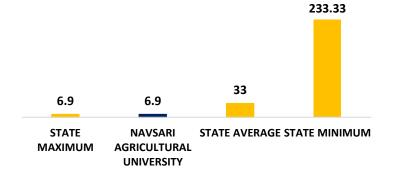






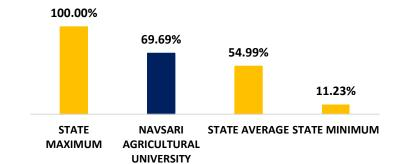





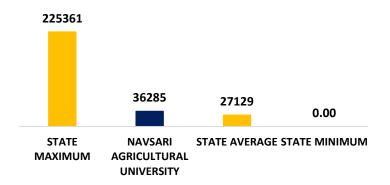




FACULTY WITH PHD (FQ)

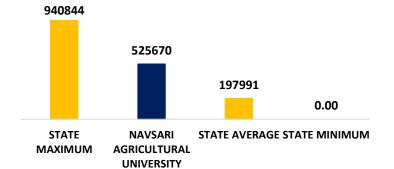






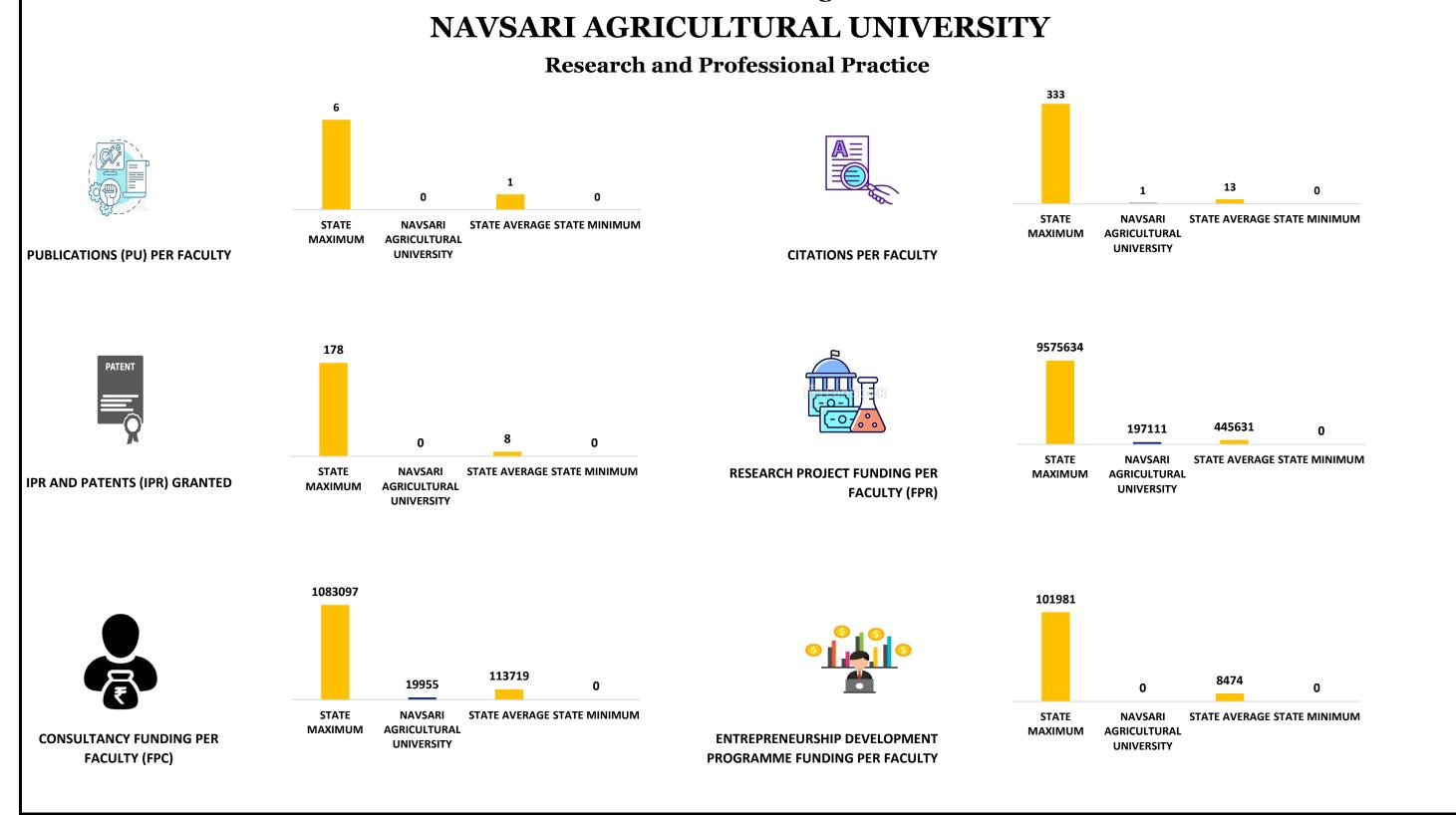


OPERATIONAL EXPENDITURE PER STUDENT (BO)





<u>Institutional Insights</u>

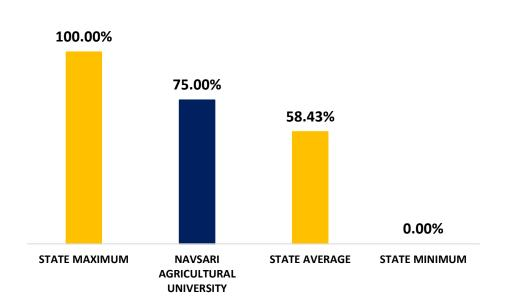




Institutional Insights

NAVSARI AGRICULTURAL UNIVERSITY

Graduation Outcome



137 127

O

STATE MAXIMUM NAVSARI STATE AVERAGE STATE MINIMUM AGRICULTURAL UNIVERSITY

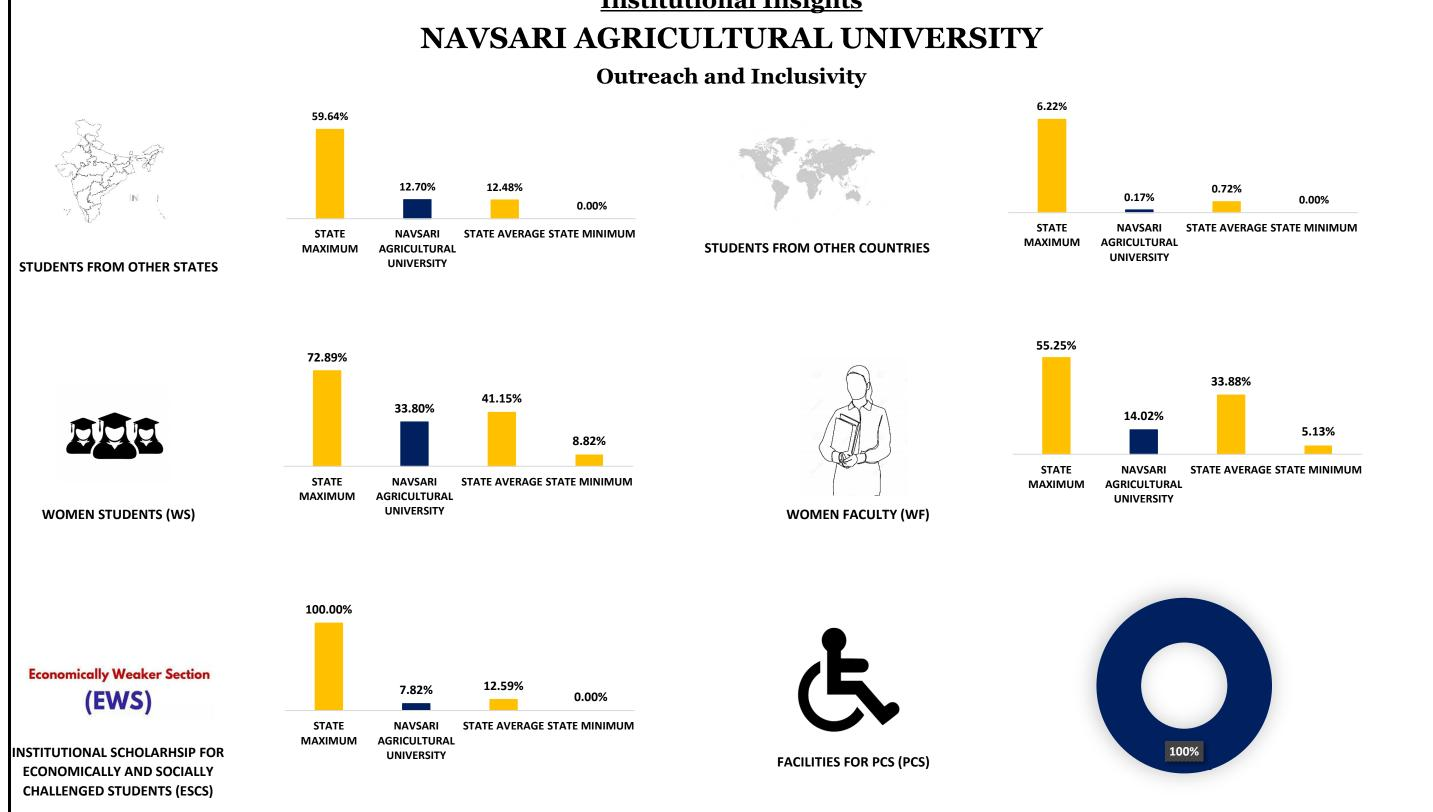
1292

UNIVERSITY EXAMINATIONS(GUE)

NUMBER OF PH.D. STUDENTS GRADUATED (GPHD)



Institutional Insights

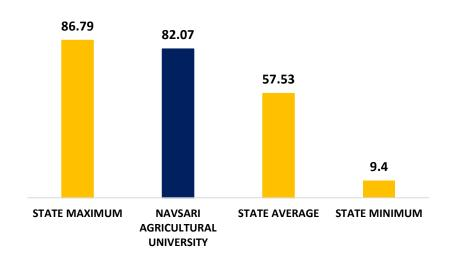




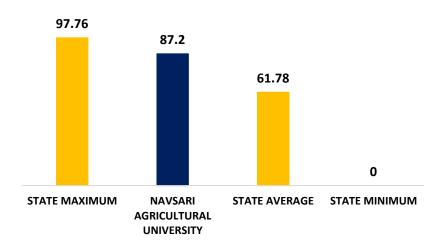
<u>Institutional Insights</u>

NAVSARI AGRICULTURAL UNIVERSITY

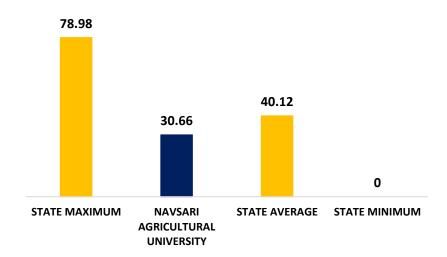
Parameter Overview



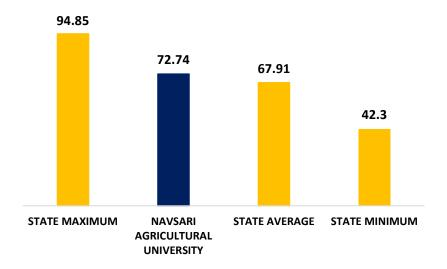
TEACHING, LEARNING & RESOURCES (TLR) SCORE



GRADUATION OUTCOMES (GO) SCORE



RESEARCH AND PROFESSIONAL PRACTICE (RP) SCORE



OUTREACH AND INCLUSIVITY (OI) SCORE